

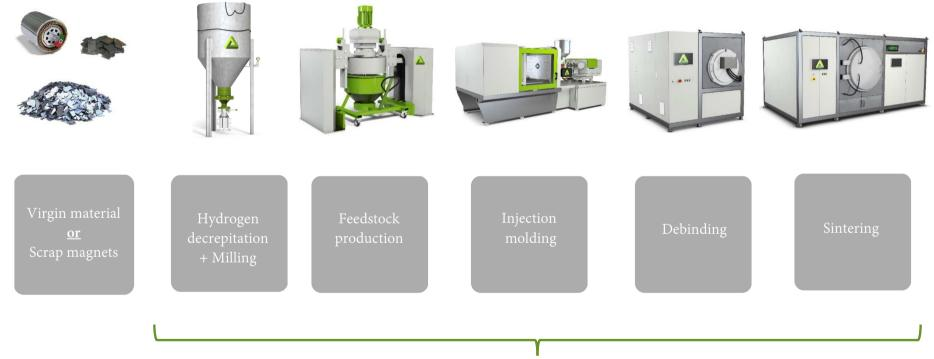


MIMplus Technologies has the complete technical capability

Amm plus

23.02.2024

Metal Injection Molding of NdFeB-Magnets



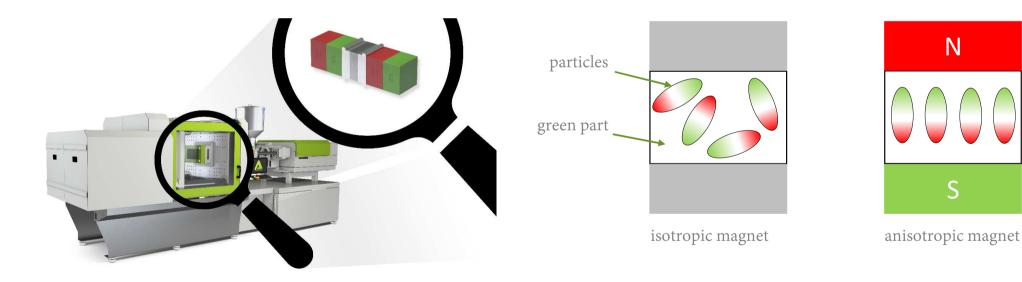
In-house at MIMplus Technologies



23.02.2024

MIM Part Production – Alignment in Tool


- Special requirement on injection molding tools: internal magnetic field
- Every single powder particle in the feedstock behaves like a single magnet
- Magnetic field in tool allows alignment of particles in the green part




🛆 m I m plus

MIM Part Production – Alignment in Tool

- Complex magnetizations are possible:
 - Multi-pole magnets: e. g. diametrical, radial
 - Halbach arrays



Amım plus





SUSMAGPRO has received funding from the European Union's Horizon 2020 research and innovation programme under grant agreement No 821114.

MIM – An efficient and green production technology

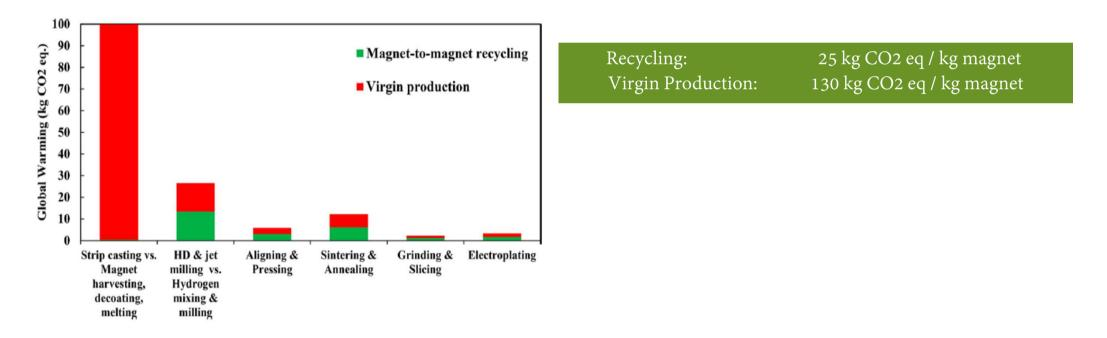
- Metal Injection Molding is a net-shape process:
 - Post-processing is limited to deburring
 - High yield for complex and small magnets
 - No scrap from post-processing like wire cutting etc.
- MIM magnets are in fact sintered magnets
 - Sintered microstructure
 - Properties like sintered magnets



23.02.2024

Global warming potential for press and sintered magnets

Literature review: Global warming potential of each processing step in virgin production and magnet-to-magnet recycling for 1 kg of NdFeB magnets via press and sintering





Hongyue Jin et al. : Life Cycle Assessment of Neodymium-Iron-Boron Magnet-to-Magnet Recycling for Electric Vehicle Motors

Material Utilization in MIM process

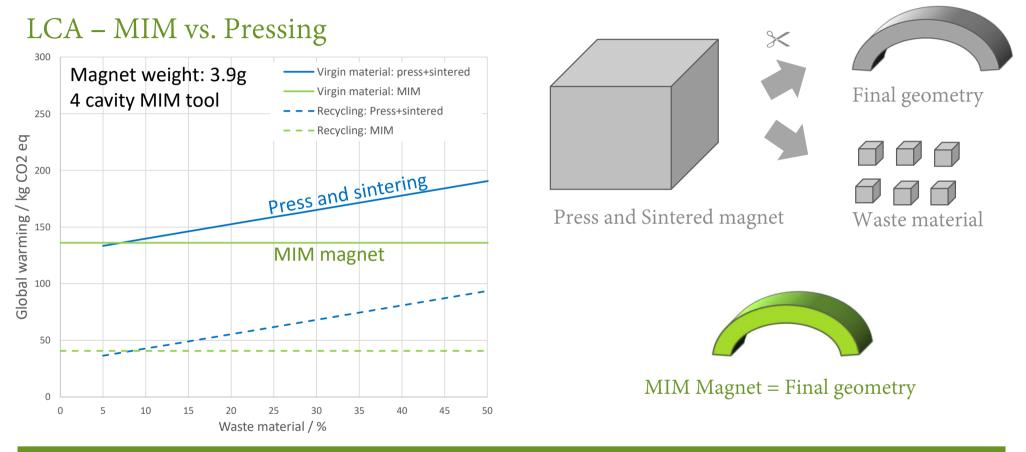
Calculation uniquely for NdFeB material. Binders are not considered

Raw material	Processing step	Product	Material utilization	Scrap rate	Comment
Strip cast flakes	HD	Strip cast flakes, hydrided	100,0%	0,0%	Estimation for serial production
Strip cast flakes, hydrided	Milling	Powder	98,0%	2,0%	Estimation for serial production
Powder	Feedstock production	Feedstock	99,5%	1 05%	Measured on 5kg batch size. Serial production comparable.
Feedstock	Injection molding	Green part	99,5%	0,5%	Estimation for serial production
Green part	Debinding	Brown part	100,0%	0.0%	Measured on 5kg batch size. Serial production comparable.
Brown part	Sintering	Sintered part	96,0%		Estimation. Up to now only smaller batches have been produced. Exact numbers can be determined during fall batch production.
		Overall material utilization for serial parts	93,0%		Based on the estimations and boundary conditions mentioned above

NdFeB Material Utilization in MIM process \geq 93%. Independent on magnet complexity and size!



23.02.2024



If the press and sintered magnet has more than ~8% waste material it has a higher CO2 eq compared to a MIM magnet. Same trend for recycling material !

▲mIm_{plus}

23.02.2024

MIM NdFeB Permanent Magnets

Conclusion:

- 1. Metal Injection Molding of NdFeB permanent magnets allow highest complexity in geometry and magnetization
- 2. MIMplus Technologies can use virgin or recycled raw material
- 3. The MIM process is a net-shape technology that requires no post-processing of sintered magnets
- 4. The produced permanent magnets are *"sintered*" and exhibit comparable magnetic properties to conventionally pressed permanent magnets
- 5. Global warming potential of MIM magnets for most magnet geometries below that of sintered magnets

MIM – A green technology

Amım plus

9

23.02.2024